

Eighteen Sound an AEB S.r.l. Company

Via dell'Industria 20 45025 Cavriago Italy

Application Note #8:

Building an effective, high power, manifolded, Double 18", Band-Pass subwoofer.

Eighteen Sound Technical Department July, 2009



- High performance 2 x 18" subwoofer system
- Equipped with 18NLW9600, for lightweight box and extremely high power handling

•18NLW9600 woofer key features:

Neodymium magnet

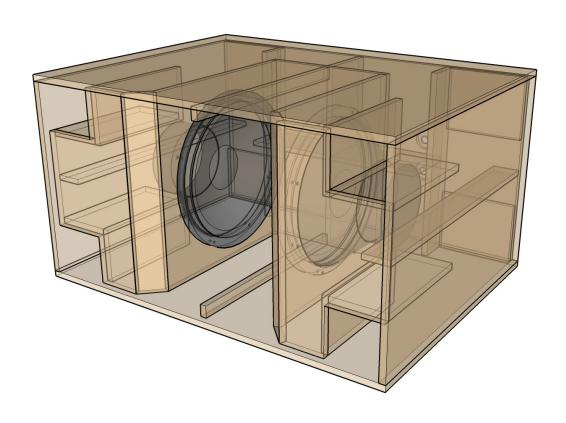
5.3" Interleaved Sandwich Voice coil (ISV)

Triple Silicon Spider (TSS)

Double Demodulating Rings (DDR)

1800W AES power handling







18NLW9600



GENERAL SPECIFIC	CATIONS
NOMINAL DIAMETER	462mm (18 in)
RATED IMPEDANCE	8 ohms
AES POWER	1800W
PROGRAM POWER (1)	3600W
PEAK POWER (2)	10000W
SENSITIVITY (3)	96,5 dB
FREQUENCY RANGE (4)	32 - 2500 Hz
POWER COMPRESSION @ -10 DB (5)	0.7 dB
POWER COMPRESSION @ -3 DB	1.3 dB
POWER COMPRESSION @ 0 DB	2.2 dB
MAX RECOMM. FREQUENCY	300 Hz
RECOMM. ENCLOSURE VOLUME	110 ÷ 350 lt. (3,88 ÷ 12,36 cuft)
MINIMUM IMPEDANCE	6,6 ohms at 25°C
MAX PEAK TO PEAK EXCURSION	70 mm (2,75 in)
VOICE COIL DIAMETER	135 mm (5,32 in)
VOICE COIL WINDING MATERIAL	aluminum
SUSPENSION	Triple Roll Polycotton
CONE	Straight Ribbed, Treated Paper
THIELE SMALL PA	RAMETERS (6)
Fs	34 Hz
Re	4,7 ohms
Sd	0,1134 sq.mt. (189,9 sq.in.)
Qms	8,7
Qes	0,29
Qts	0,28
Vas	149 lt. (5,1 cuft)
Mms	261 gr. (0,58 lb)
BL	30 Tm
Linear Mathematical Xmax (7)	±14 mm (±0,55 in)
Le (1kHz)	2,11 mH
Ref. Efficiency 1W@1m (half	95,1 dB
space)	

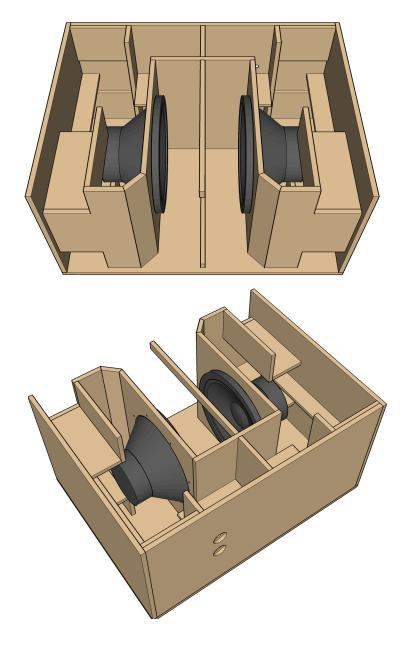
18

Manifolded, Double 18" Band-Pass Subwoofer kit

enclosure should be made of baltic birch plywood (18mm thickness)

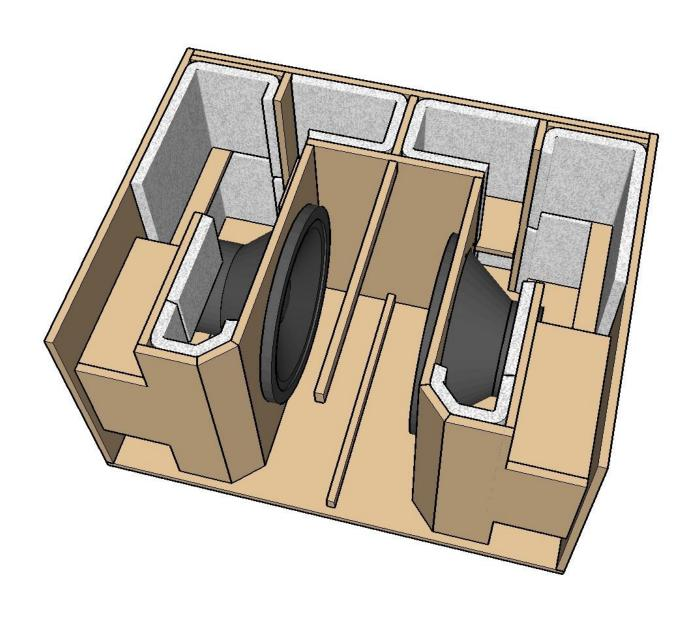
- •Bolts are M6x35mm
- •M6 T-Nuts are recommended
- •Handling, rigging and connectors are user's choice
- •It's recommended to well damping the cabinet interior
- •You should see an example of the required dampening on the image on the next page
- •An high density dampening material, such as Dacron or other synthetic fibers, is required for better performance

Internal view

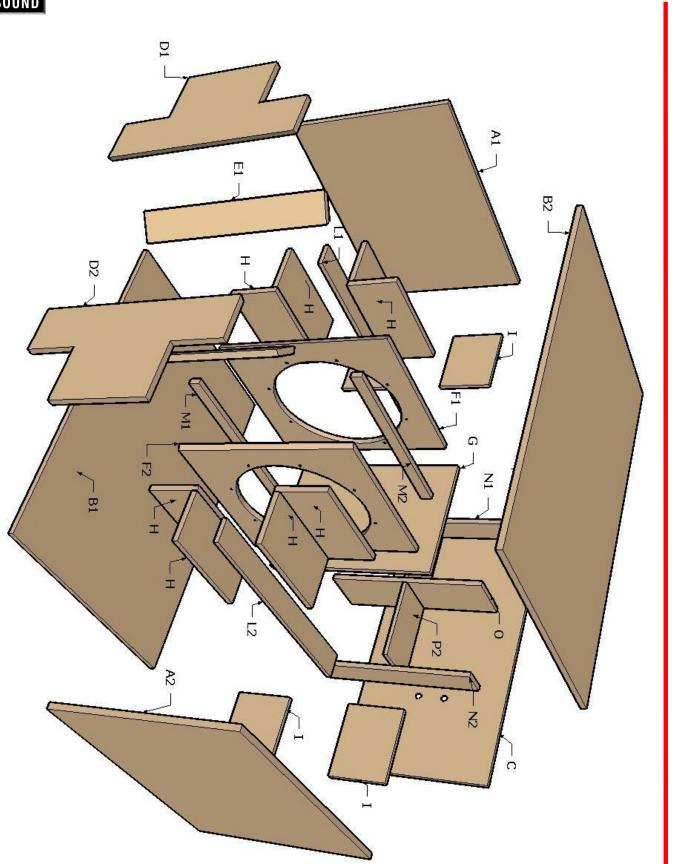




Internal view and damping

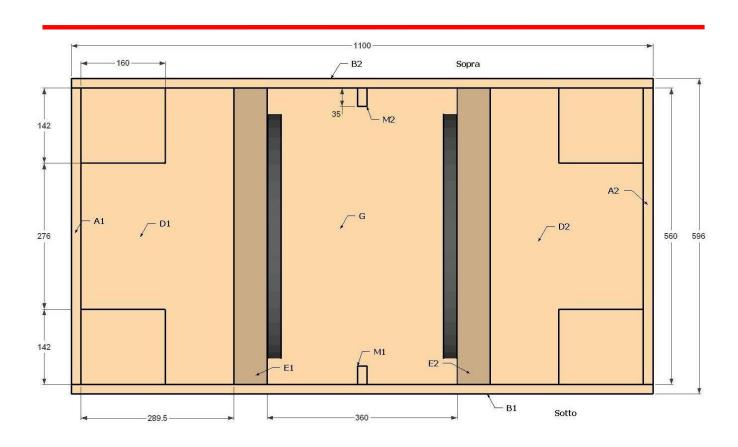


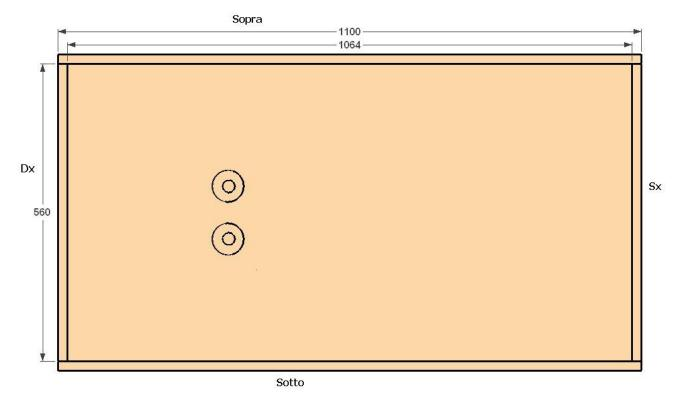






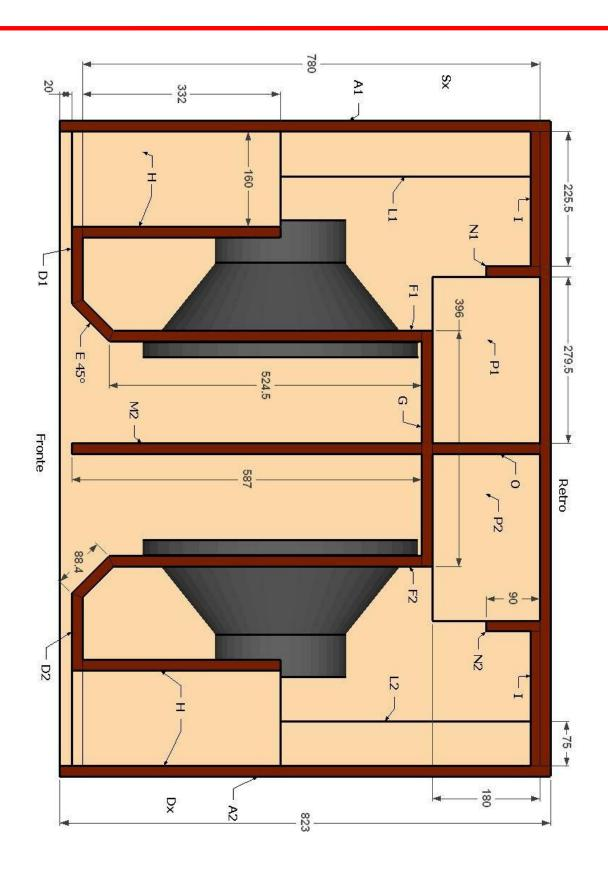
Front-Rear view





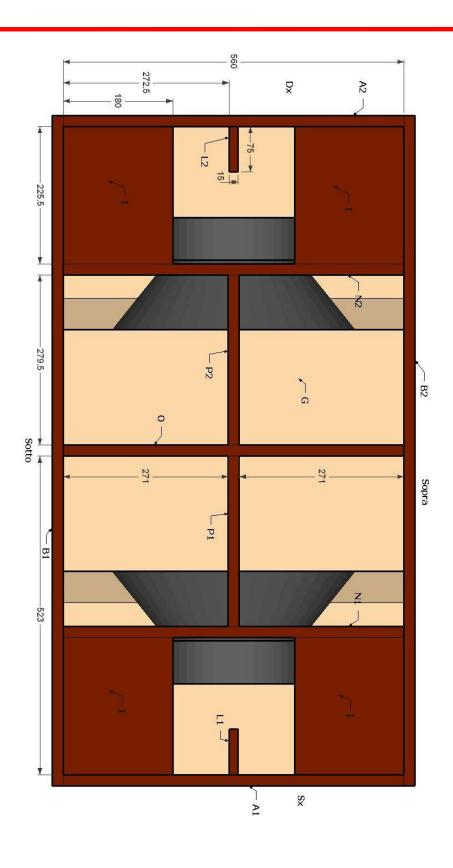


Top Section



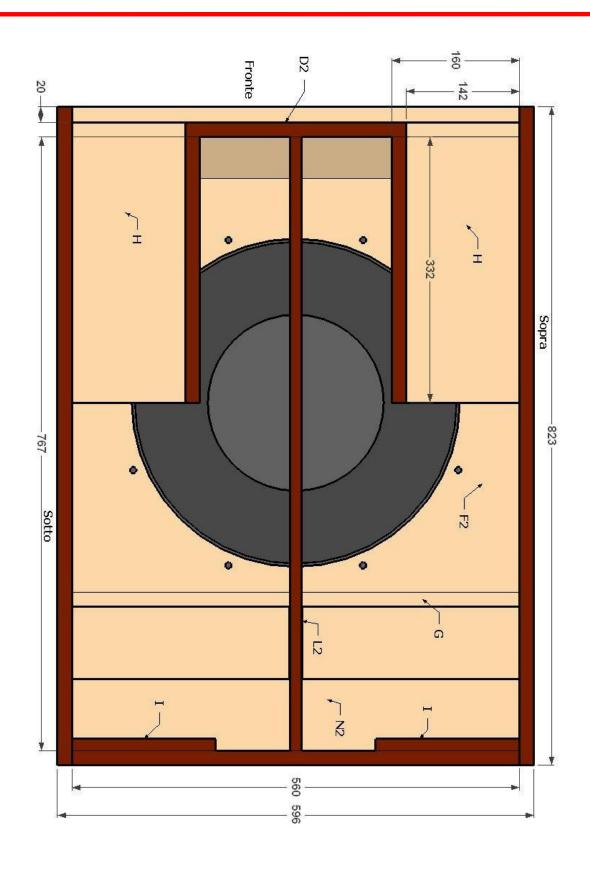


Rear Section



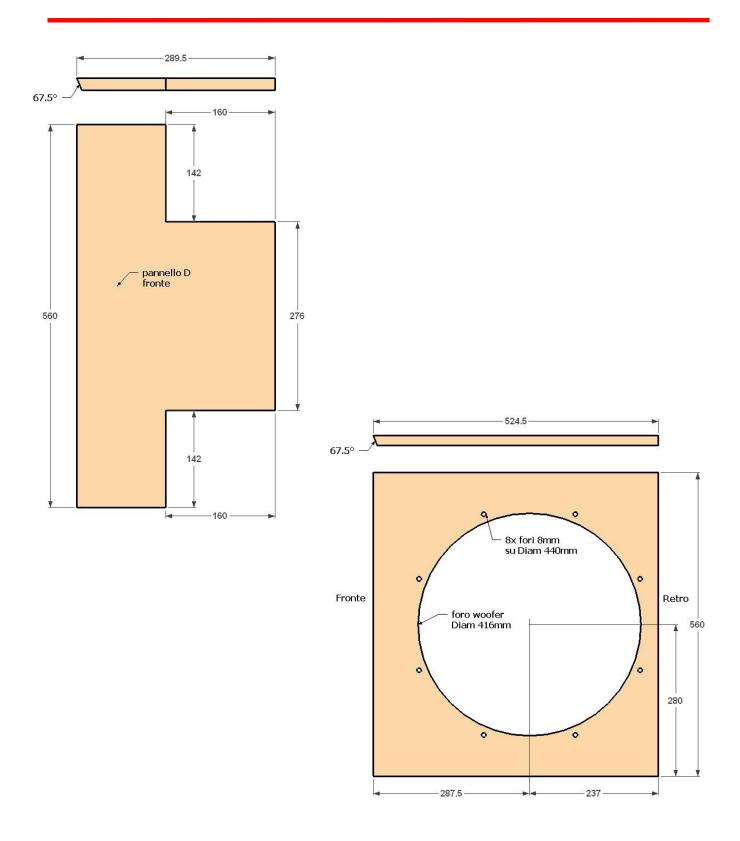


Side Section





Details: part D and F

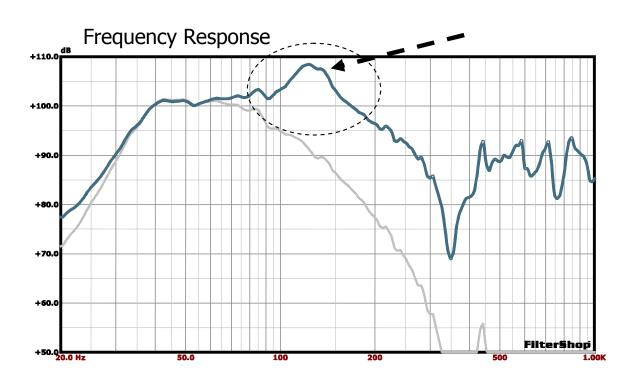


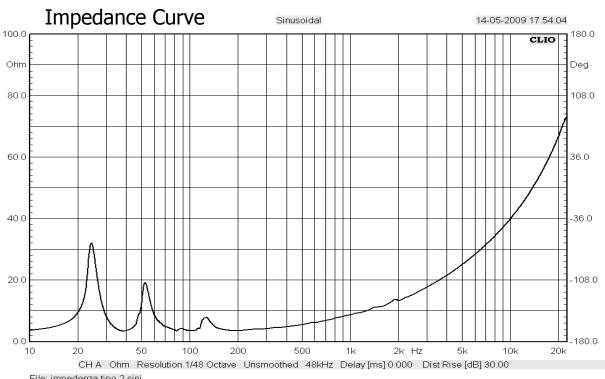


Measurements

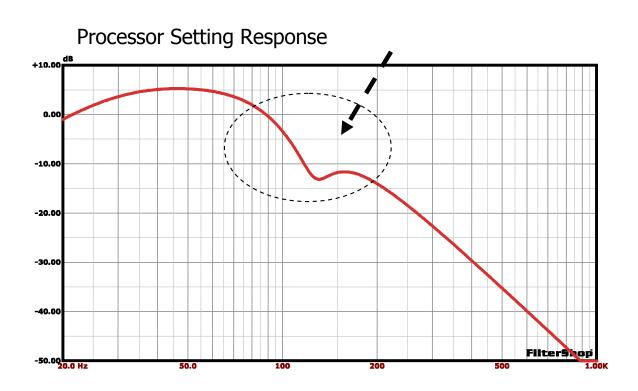


Unfiltered Frequency Response, 2.83V/1m and relative **Input Impedance Curve with 18NLW9600 Loudspeaker**





Processing Guidelines and Processor Response



Necessary Processor Settings with 18NLW9600 Loudspeaker

High pass: Butterworth 2nd order, 12dB/Oct @ 30 Hz

Parametric EQ Eq1: F= 116 Hz - Gain= -5 dB - Q= 1.5

Eq2: F= 127 Hz - Gain= -8 dB - Q= 4.5

Low pass: Butterworth 3th order, 18dB/Oct @ 100 Hz

Polarity: Positive (+)

Limiter: @ +12dBu, 100ms Atk. Time, X4 Release Time

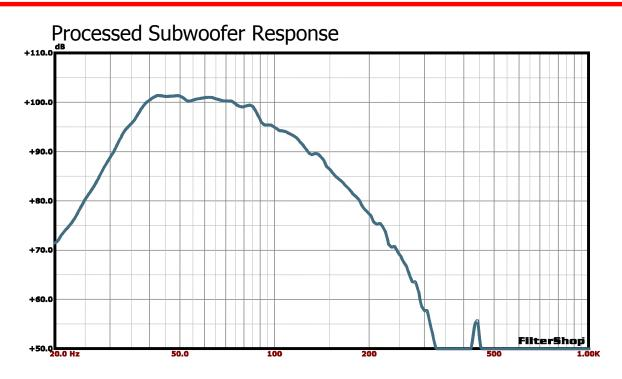
Output Gain: + 7dB

Processing Parameters Referred to XTA DP224/DP226/DP448 Processors

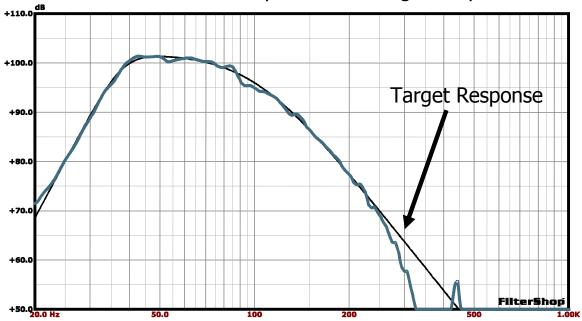
Required Amplifier for proper driving, approx.: 2000W @ 8 Ohm, 4000W @ 4 Ohm with Gain 32dB

Gain and Limiter Values need to be properly adjusted if different gain amplifier is being used

Processed Frequency Response



Processed Subwoofer Response with Target Response Matching



The Reference Target Response is an Acoustical Band-Pass Response of a total 10th order. High Pass=Butterworth 6th Order @ **38Hz**, Low-Pass=Linkwitz-Riley 4th Order @ **100Hz**